## **SIEMENS**

Product data sheet 3RW4037-1BB14

SIRIUS SOFT STARTER, S2, 63A, 30KW/400V, 40 DEGR., AC 200-480V, AC/DC 110-230V, SCREW TERMINALS

General details:	
product brand name	SIRIUS
Product equipment	
integrated bridging contact system	Yes
• thyristors	Yes
Product function	
intrinsic device protection	Yes
motor overload protection	Yes
<ul> <li>evaluation of thermal resistor motor protection</li> </ul>	No
reset external	Yes
adjustable current limitation	Yes
• inside-delta circuit	No
Product component / outlet for enine brake	No
Reference code	
according to DIN EN 61346-2	Q
<ul> <li>according to DIN 40719 extended according to IEC 204-2 / according to IEC 750</li> </ul>	G

Power Electronics:		
Product designation		soft starters for standard applications
Operating current		
• at 40 °C / rated value	Α	63
• at 50 °C / rated value	Α	58
• at 60 °C / rated value	Α	53
Emitted mechanical power / for three-phase servomotors		
$\bullet$ at 230 V / at standard switching / at 40 °C		
• rated value	W	18,500
$\bullet$ at 400 V / at standard switching / at 40 °C		
• rated value	W	30,000
yielded mechanical performance (hp) / for three-phase squirrel cage motors / at 200/208 V / at standard circuit / at 50 °C / rated value	hp	15
Operating frequency		

rated value	Hz	50 60
Relative negative tolerance / of the operating frequency	%	-10
Relative positive tolerance / of the operating frequency	%	10
Operating voltage / with standard circuit / rated value	V	200 480
Relative negative tolerance / of the operating voltage / with standard circuit	%	-15
Relative positive tolerance / of the operating voltage / with standard circuit	%	10
Minimum load in % of I_M	%	20
Adjustable rated current / of the motor / for motor overload protection / minimum	А	26
Continuous operating current in % of I_e / at 40°C	%	115
Active power loss / at operating current / at 40°C / during operating phase / typical	W	12

Control electronics:		
Voltage type / of control feed voltage		AC/DC
Control supply voltage frequency / 1 / rated value	Hz	50
Control supply voltage frequency / 2 / rated value	Hz	60
Relative negative tolerance / of the control supply voltage frequency	%	-10
Relative positive tolerance / of the control supply voltage frequency	%	10
Control supply voltage / 1 / at 50 Hz / for AC	V	110 230
Control supply voltage / 1 / at 60 Hz / for AC	V	110 230
Relative negative tolerance / of the control supply voltage / at 60 Hz / for AC $$	%	-15
Relative positive tolerance / of the control supply voltage / at 60 Hz / for AC	%	10
Control supply voltage / 1 / for DC	V	110 230
Relative negative tolerance / of the control supply voltage / for DC	%	-15
Relative positive tolerance / of the control supply voltage / for DC	%	10
Type of display / for fault signal		red

Mechanical design:		
Size of the engine control device		S2
Width	mm	55
Height	mm	160
Depth	mm	170
Mounting type		screw and snap-on mounting

mounting position		With additional fan: With vertical mounting surface +/-90° rotatable, with vertical mounting surface +/-22.5° tiltable to the front and back Without additional fan: With vertical mounting surface +/-10° rotatable, with vertical mounting surface +/-10° t
Distance, to be maintained, to the ranks assembly		
• upwards	mm	60
• sidewards	mm	30
• downwards	mm	40
Installation altitude / at a height over sea level	m	5,000
Cable length / maximum	m	300
Number of poles / for main current circuit		3
Electrical connections:		
Design of the electrical connection		
for main current circuit		screw-type terminals
for auxiliary and control current circuit		screw-type terminals
Number of NC contacts / for auxiliary contacts		0
Number of NO contacts / for auxiliary contacts		2
Number of changeover contacts / for auxiliary contacts		1
Type of the connectable conductor cross-section / for main contacts / for box terminal / when using the front clamping point		
• solid		2x (1.5 16 mm2)
• finely stranded / with conductor end processing		0.75 25 mm²
• stranded		0.75 35 mm2
Type of the connectable conductor cross-section / for main contacts / for box terminal / when using the back clamping point		
• solid		2x (1.5 16 mm2)
• finely stranded / with conductor end processing		1.5 25 mm²
• stranded		1.5 35 mm2
Type of the connectable conductor cross-section / for main contacts / for box terminal / when using both clamping points		
• solid		2x (1.5 16 mm2)
• finely stranded / with conductor end processing		2x (1.5 16 mm²)
• stranded		2x (1.5 25 mm2)
Type of the connectable conductor cross-section / for AWG conductors / for main contacts / for box terminal		
when using the back cl		16 2
• when using the front c		18 2

• when using both clampi

• for auxiliary contacts

Type of the connectable conductor cross-section

2x (16 ... 2)

• solid

• finely stranded / with conductor end processing

• for AWG conductors / for auxiliary contacts

• finely stranded / with wire end proc

2x (0.5 ... 2.5 mm²)

2x (0.5 ... 1.5 mm<sup>2</sup>)

2x (20 ... 14)

2x (20 ... 16)

IP00

Ambient conditions:		
Ambient temperature		
during operating	°C	-25 +60
during storage	°C	-40 +80
Derating temperature	°C	40

## Certificates/approvals:

**Protection class IP** 

**General Product Approval** 

**EMC** 

For use in hazardous locations







**Shipping Approval** 







**Test Certificates** 

**Special Test** Type Test Certificate Certificates/Test

Report









other

**Declaration of Environmental** Conformity Confirmations

## **UL/CSA** ratings

yielded mechanical performance (hp) / for three-phase squirrel cage motors

• at 220/230 V / at standard circuit

• at 50 °C / rated value

• at 460/480 V / at standard circuit

• at 50 °C / rated value

Contact rating designation / for auxiliary contacts / according to UL

hp

20

40 hp

B300 / R300

## **Further information:**

Information- and Downloadcenter (Catalogs, Brochures,...)

http://www.siemens.com/industrial-controls/catalogs

Industry Mall (Online ordering system)

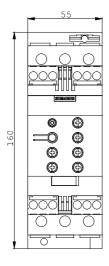
http://www.siemens.com/industrial-controls/mall

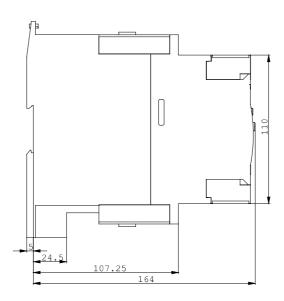
**CAx-Online-Generator** 


http://www.siemens.com/cax

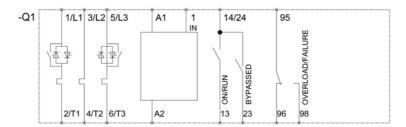
Image database (product images, 2D dimension drawings, 3D models, device circuit diagrams, ...)

http://www.automation.siemens.com/bilddb/cax\_en.aspx?mlfb=3RW4037-1BB14









last change: May 26, 2014